Go**Wall**

GoWall Best Practices: Template Guides Basic Agile Retrospective

This guide will help you run a successful Agile Retrospective Meeting using an existing Agile Retrospective Template that is instantly accessible within GoWall.

Table of Contents

1.0 Overview (p.2) Includes general info about 'Agile Retrospective' along with requirements.

2.0 Access In-App Template (p.3-5)

Step-by-step instructions for accessing the 'Agile Retrospective' template.

3.0 Before the Meeting (p.6-9)

Step-by-step instructions for setting up your 'Agile Retrospective' wall.

4.0 Running the Meeting (p.10-12)

Instructions for running your 'Agile Retrospective' meeting.



1.0 Overview

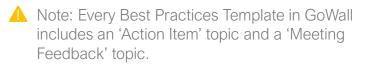
2.0 Access In-App Template

3.0 Before the Meeting

4.0 Running the Meeting

About the Agile Retrospective

- The Agile Retrospective is used in Agile Development environments and provides the team an opportunity to reflect and identify ways to improve for the next sprint.
- The Agile Retrospective In-App Template, accessible on the next page, focuses on the major questions used to spark group input about the performance of the sprint and collect suggestions regarding future improvements.



Agile Retrospective Requirements



Basic





Estimated Actual Meeting Time: 60 - 90 minutes



Works Best for these Meetings: In-Person, Remote, Hybrid



Suitable for Asynchronous Meetings: Yes

Agile Retrospective Resources

2.0 Access your Template



Read more about Agile Retrospectives: <u>Click Here</u>



1.0 Overview	2.0 Access In-App Template	3.0	Before the	e Meeting	4.	0 Running	the Meeting
2.1 Login	to GoWall			2.2 Se	ect 'Crea	te Wall'	
Go to <u>www.gowall.com</u> , select '	ogin', and login to GoWall.	• Fror	n the 'Hom	e' screen, s	elect 'Crea	te Wall'.	
Contraction Features Solutions Ser Contraction Contraction Contraction Contraction Contraction Contraction Contraction Contraction Contraction	leetings is Encouraged.		GotWall in Home X Test Wall for Export ▲ Dan Mustaro JOIN X Value Stream Mapping ▲ Dan Mustaro JOIN	JOIN BY WALL ID E		EATE WALL ERE I'M A PARTICIPANT (24) X Bill Eibring Test Wall (Oct 26) Den Mustaro JOIN X Dan Test Wall (S/8/17) Den Mustaro JOIN JOIN	Hi, John -



1.0 Overview

2.0 Access In-App Template

3.0 Before the Meeting

4.0 Running the Meeting

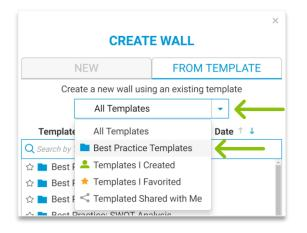
2.3 Select 'From Template' tab

• On the 'Create Wall' pop-up, select the 'From Template' tab.

2.4 Select 'Best Practice Templates'

• Open drop down menu and select 'Best Practice Templates'.

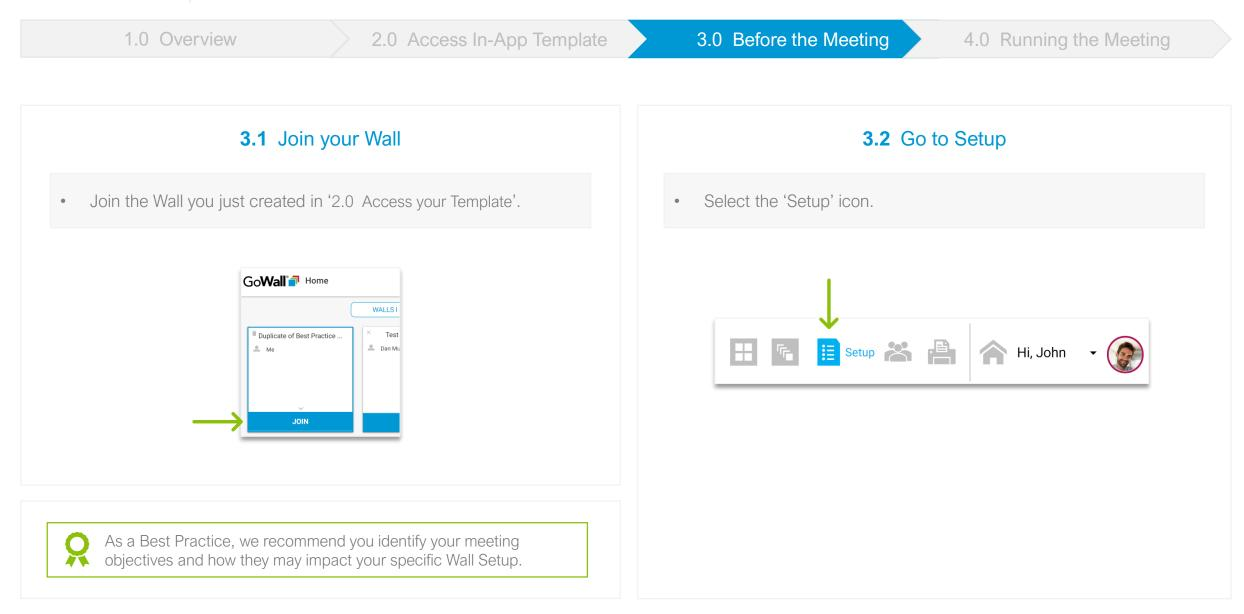
CREAT	E WALL
NEW	FROM TEMPLATE
Create a new w	all from scratch
Wall Name	
CRE	ATE





1.0 Overview 2.0 Access In-A	App Template 3.0 Before the Meeting 4.0 Running the Meeting
2.5 Select your Template	2.6 Select 'Create'
Select 'Agile Retrospective' from the Best Practice temp	• Select 'Create' to add this template to your Walls.
CREATE WALL NEW FROM TEMPLATE Create a new wall using an existing template	CREATE WALL NEW FROM TEMPLATE Create a new wall using an existing template If desired, rename Wall Shared template: Best Practice: Agile Retrospective BACK CREATE
Showing 1-6 of 6 Templates Best Practice 2 / Created * I Favorited < Shared With Me	3.0 Before the Meeting \longrightarrow







1.0 Overview 2.0 Access In-App Template	3.0 Before the Meeting4.0 Running the Meeting
3.3 Review Wall Name	3.4 Review Topic Names
• If desired, rename your Wall.	If desired, rename your Topics.
Wall Title Best Practice: Agile Retrospective Click on the Wall Title to rename it.	Topics My Stored Lists Topic Names Sub-Topic Color Content Anonymous Hide Featured Delete III Accomplishments III IIII IIII IIIIIIIIIIIIIIIIIIIIIIIIIIIIIIIIIIII



1.0 Overview	2.0 Access In-App Template	3.0 Befor	e the Meeting	4	.0 Runr	ning th	ne Mee	ting
							G	D Read I
3.5 Review 1	opic Information		3.6 Review	Торіс	Setting	S		
If desired, update the Topic Ir	formation for each topic.	• If desired, u	update the topic set	tings.				60
Topics My Stored Lists			ored Lists		c Settings	Hide	Fertured	Delete
Topic Name (5) Sub-Topic Co	Nor Content Anonymous Hide Featured Delete	Topic Name (5)	Sub-Topic Cold	r Content	Anonymous		Featured	
Sub-Topics Topic Information		Challenges	í 0 •	✓ Required	0	0	\bigcirc	ĩ
B I U E Ξ Ξ ■ E Ξ Ξ Ø A What did we accomplish in the last sprint? Work-wise? People-wise?		Improvements	i 0 •	✓ Required	0	\bigcirc	\bigcirc	
Did any of the improvements made after the last sprint contribute to		Action Items	+i) 2 -	✓ Required	\bigcirc	\bigcirc	\bigcirc	ĩ
		Meeting Feedback	+i • •	▼ Required	\bigcirc	\bigcirc	0	
Best Practice: Agile Retrospective 2 people (1 present) NEW NOTE O Accomplishments What did we accomplish in the last sprint? Workwit Did any of the improvements made after the last sprint the success of this sprint? If so, how?								

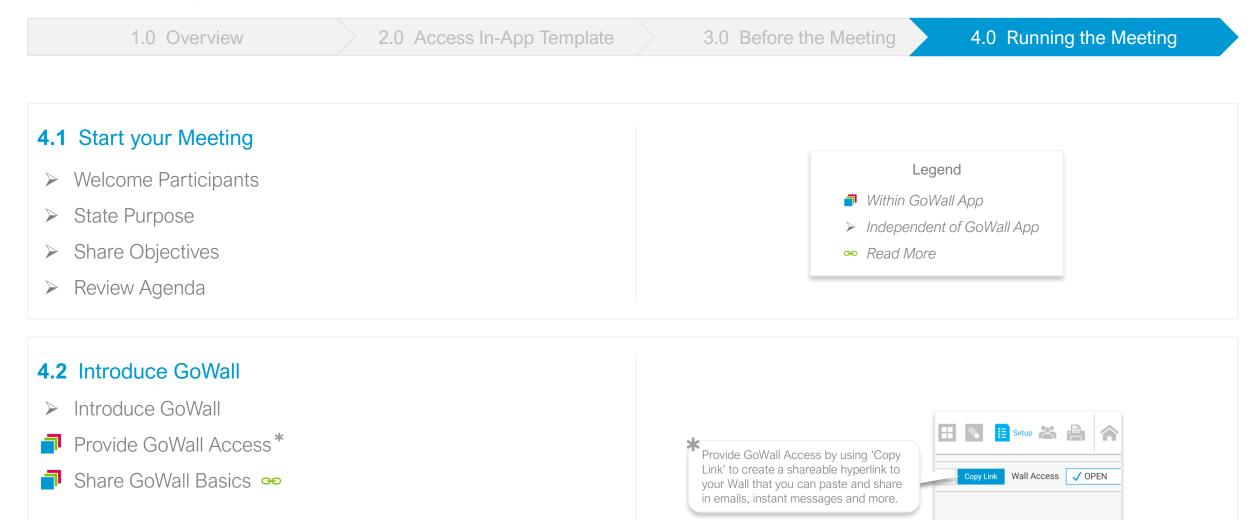


X

GoWall Best Practices: Template Guides **Basic Agile Retrospective**

surraduce, we highly recommend you review the next section, 'Running the Meeting', before you start your meeting.



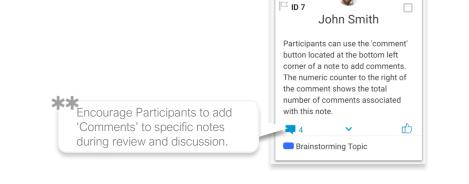




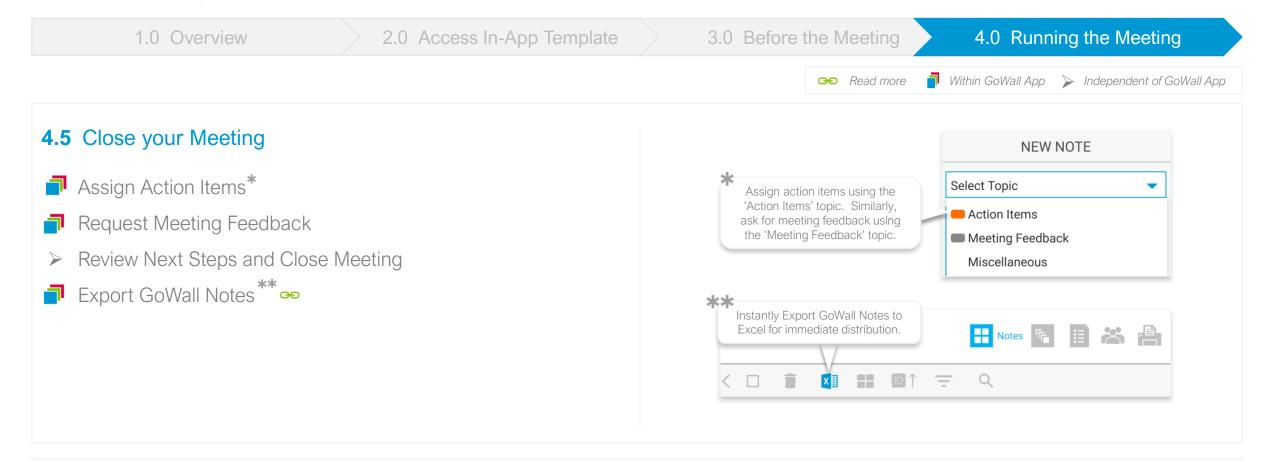


4.4 Refine & Analyze Input

Review Notes and Discuss Results







Additional Resources



GoWall How-To Guides: Click Here